# THS25 Industrial Package Magnetic Encoder



## **Specification Overview**

#### Mechanical

- Shaft bore: 0.250 in. to 1.125 in. and 6mm to 28mm; diameters under 1.125 in. are supplied with insulating sleeves
- Allowable misalignment: 0.005 in. T.I.R. on mating shaft, 0.75 in. from shaft end
- Bore run out: -0.0000 in. / +0.0008 in. T.I.R. maximum
- Starting torque at 25°C: 1 in-oz (max)-IP50; 4 in-oz (max)-IP66-seal related
- Shaft material: 304 stainless steel
- Bearing housing: polymer
- Design bearing life: 6.3x10<sup>10</sup> revs
- Maximum RPM: 6,000 RPM standard; intermittent to 8,000; 4,000 RPM for IP66 seal
- Moment of inertia: 4.8x10<sup>-1</sup> oz-in-sec<sup>2</sup>
- Weight: 8.7 oz. (248g)

#### Electrical\*

- Output format: two channels in quadrature with gated index
- Cycles per shaft turn: 100 to 2560 (see nomenclature chart on back)
- Supply voltage: 5-28 VDC
- Current requirements: 65mA + output load (80mA total max.)
- Output device: open collector or line driver
- Protection level: over voltage, reverse voltage and output short circuit
- Frequency response: 200 kHz
- Output terminations: military 6,7, or 10-pin; 5 or 8 pin M12 (12 mm); 10 pin bayonet; or shielded/ iacketed cable

#### **Environmental**

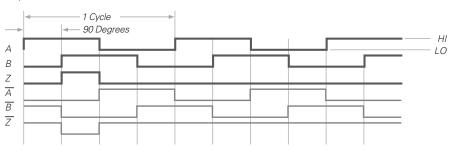
- Enclosure rating: IP50 standard / IP66 optional
- Operating temperature: -20° to 105° C†
- Storage temperature: –25° to 125° C
- Shock: 100gs for 11 msec duration
- Vibration: 5 to 2000 Hz @ 30gs IEC 60068-2-6
- Humidity: 98% RH without condensation

\*Consult Timken for other electrical options. †Not available at all voltages or configurations. Contact your Timken representative.



The rugged THS25 magnetic encoder delivers reliable performance at an economical price.

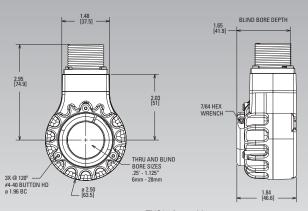
#### Output Waveform

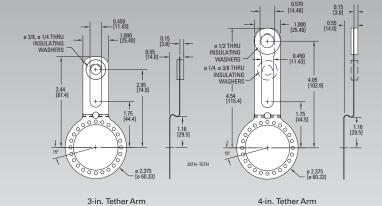


CCW Rotation Viewing Face

The THS25 high-resolution, magnetic hollow-shaft incremental encoder offers reliable performance at an economical price. Its patented magnetic technology, available in a range of resolutions, provides increased performance over standard optical encoders in high shock and vibration environments. The design handles shaft size ranges normally found in 2 to 3.5 inch hollow-shaft designs. Both inch and metric shafts from 0.25 inch (6mm) to 1.125 inch (28 mm) are accommodated by using

insulating inserts for smaller diameter shafts. EMI circuitry provides protection from high-frequency electrical noise. The patented magnetic circuit design eliminates interference from background magnetic fields. The 2-inch deep, low-profile design is well suited for a wide range of applications, including feedback and vector control, robotics, web processing and printing. The mechanical design comes standard in an IP50 package in a rugged polymer housing, with IP66 as an available option.

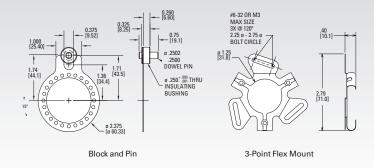




#### **Wiring Table**

THS25 Assembly

Function	Gland CableWire Color	5-pin M12	8-pin M12	10-pin MS	7-pin MS OC	7-pin MS LD	6-pin MS	10-pin Bayonet
Com	Black	3	7	F	F	F	A,F	F
+VDC	White	1	2	D	D	D	В	D
А	Brown	4	1	А	А	А	D	А
A'	Yellow	_	3	Н	С	_	_	Н
В	Red	2	4	В	В	В	Е	В
B'	Green	_	5	I	Е	_	_	J
Z	Orange	5	6	С	_	С	С	С
Z'	Blue	_	8	J	_	_	_	K
Case	_			G	G	G		G
Shield	Bare	_		_		_	_	_



#### **Nomenclature**

The part numbering for the TimkenTHS25 Magnetic Encoder provides the information you need to select the best encoder for your needs. Use the chart below to determine the proper part number for your application.

### 

MODEL	RESOLUTION (lines)		MOUNTING	BORE		SEAL	CHANNEL	ELECTRICAL	CONNECTIONS	SPECIAL
THS25	125 6 128 8 160 9 200 1 240 1 250 1 256 1 300 1 400 2 480 2 500 2	600 640 800 960 1000 1024 1200 1280 1600 1920 2000 2048 2400 2560	1 - 3 point flex mount 2 - 4.5 in. C-face tether arm 3 - 8.5 in. C-face tether arm 4 - block & pin	41 - 0.25 in. 31 - 0.3125 in. 37 - 0.375 in. 50 - 0.500 in. 62 - 0.625 in. 75 - 0.75 in. 87 - 0.875 in. 90 - 1.00 in. 91 - 1.125 in. 6 - 6mm 8 - 8mm	10 -10mm 11 - 11mm 12 - 12mm 14 - 14mm 15 - 15mm 19 - 19mm 20 - 20mm 24 - 24mm 25 - 25mm 28 - 28mm	1 - through shaft IP50 2 - through shaft IP66 3 - blind shaft IP50 4 - blind shaft IP66	1 - quadrature 2 - quadrature w/index 3 - dual quadrature 4 - dual quadrature w/index	1 - open collector 2 - line driver	0 - gland w/24 in. cable 1 - 6 pin MS style 2 - 7 pin MS style 3 - 10 pin MS style 4 - 5 pin M12 5 - 8 pin M12 6 - 10 pin bayonet	custom features examples: - high temperature - certification

#### **Features and Benefits**

- High resolution magnetic technology shock and vibration resistant
- Compact package accommodates range of shaft sizes – single design addresses range of requirements
- IP50 standard / IP66 optional high resistance to dirt and debris
- Inserts accommodate range of shaft sizes electrically isolate shaft
- Industry standard quadrature output drop-in replacement for current applications
- Ruggedly designed bearing spindle long operational life

Wherever shafts, gears and wheels turn, Timken provides customers with advanced friction management solutions. These solutions include sensor technologies that help improve performance, extend equipment life and provide precise control in automotive, off-highway and industrial applications. With a large product offering including sensor-equipped bearings, condition monitoring and position sensors, Timken continues to meet motion control needs globally.

Please contact a Timken representative via email at <u>motioncontrol@timken.com</u> for more information.

# TIMKEN Where You Turn

Bearings • Steel •
Precision Components • Lubrication •
Seals • Remanufacture and Repair •
Industrial Services

#### www.timken.com/motioncontrol

Timken® is a registered trademark of The Timken Company

© 2009 The Timken Company Printed in U.S.A. .5M 03-01-09 Order No. 10111